



Portfolio Manager's View

12 October 2021

Fund Management Department

Regional

- 1. The consensus view is that US employment has already met the US Federal Reserve's standard for "substantial further progress". US Fed Chair Jerome Powell said that "It wouldn't take a knockout, great, super strong employment report. It would take a reasonably good employment report for me to feel like that test is met". September's Non-Farm Payroll came in at +194,000 jobs, much lower than the market's expectation of +500,000. Unemployment rate declined to 4.8%, better the market's expectation of 5%. However, this masked a further drop-off in labour participation rate, particularly the plight of disgruntled marginal workers from minority ethnic groups that gave up looking for work. The US Fed is in a tricky bind; an upcoming inflation report before the next FOMC meeting in early November without the benefit of another jobs report. We are of the view that tightening monetary conditions now may prove to be a pre-mature move that may need to be reversed sooner rather than later.
- 2. In September, the Thai Baht was Asia's worst performing currency, -4.1% against the US Dollar. Investors fret over Thailand's decision to raise the fiscal debt ceiling from 60% of GDP to 70%. We in Asia still remember the devaluation of the Thai Baht in 1997 that sparked the Asian Financial Crisis.

-continued

At the latest House of Financial Services Committee hearing, US Treasury Secretary Janet Yellen supported a proposed Bill to remove the US debt ceiling. Of course, the US debt ceiling debate has morphed into an unnecessary and much politicised battle between the Democrats and Republicans. However, it also served as a check and balance against an open cheque book. Without a debt ceiling, this means that we are possibly going down a path of abandoning fiscal prudency and consequential low/negative real yields. The long-term implications on the US Dollar (weaker) and emerging markets (stronger) held hostage to USD hegemony are huge.

Malaysia

- 1. The KLCI closed at 1,561 @ 7.10.21, a decrease of -1.4% MoM. Last week, Oil & Gas (+10.2%), Food & Beverage (+6.0%) and Consumer Goods (+5.9%) were the best performing sectors. In contrast, Healthcare (-2.5%) was the worst performing sector. Year-to-date @ 7.10.2021, the KLCI has retreated by -1.4%.
- 2. PM Ismail Sabri announced the reopening of interstate travel and international borders for Malaysians effective from 11 October 2021. This signals that Malaysia is moving out of a period of peak restrictions and into recovery mode as more sectors resume their normal business operations. The market's narrative has quickly shifted from COVID-19 cases to the reopening of the economy. Laggards, cyclicals, and resumption plays have come into focus.
- 3. China released its steel production suspension plan for Q4CY21 and Q1CY22. Instead of cutting production on all steel producers, the plan focuses on restricting production for plants with higher carbon emissions. In Q4CY21, these cuts are expected to continue to meet this year's annual carbon emission targets. In Q1CY22, steel manufacturers would only be allowed to produce not more than 70% of their Q1CY2021 output. As China accounts for 62% of the world's steel production, any supply and demand changes are likely to impact

-continued

the global steel market. We are of the view that steel prices could remain high in the near term as exports from China has declined, leaving other countries to fill this demand. In Malaysia, local steel producers should benefit from higher prices in-line with better prices globally.

- 4. Brent crude rose to \$83/barrel due to an upsurge in demand as countries reopen their borders and economies. This comes at a time when coal and liquefied natural gas prices (Asia) reach new highs of \$247/t and \$56 per MMBtu respectively. This is expected to trigger a substitution to Brent crude oil as a source of fuel. Malaysia is a net beneficiary of rising oil prices the rise in oil prices is a timely boost for the government's coffers. Chronic under-investment by global oil majors in the upstream sector is likely to play out in terms of higher oil prices in the next 12M. This is another positive which is likely to draw foreign interest in Malaysia.
- 5. The year-to-date decline in the KLCI has reinforced Malaysia's valuation argument. Based on KLCI at 1,561 @ 7.10.2021 and assuming a market eps integer of 97/106 for 2021/2022, the market is trading at a PER of 16.1x/14.7x respectively. This is -1 standard deviation below its long-term mean of 16x for

-continued

FY22. The market PBR of 1.5x (at 7-year mean) and DY of 3.5% (at between 7-year mean and +1SD) are also supportive of the stock market. Finally, Malaysia is trading at par with Asia ex-Japan's PER – at the low end of its 5-year range of 0% to +40% premium (ex-Pandemic in 2020).

Consensus 2021 EPS: 97.35 x 16: 1,557.60 Change of 3.21 vs 01 0ct (EPS:94.14) -120 BEst EPS (FBMKLCI Index)(Curr Ann) 97.348 BEst EPS (FBMKLCI Index)(Next Ann) 106.2507 -115 -110 105 Consensus 2022 EPS: 106.25 x 16: 1,700.00 -100 Change of 0.33 vs 01 Oct (EPS:105.92) 97.348 - 95 -90 -85 May Jul 0ct Oct Nov Dec Jan Feb Mar Jun Aug Sep Apr 2020 2021

Exhibit 1 : FBMKLCI Consensus Earnings Per Share (EPS) @ 07.10.21

(Source: Bloomberg)

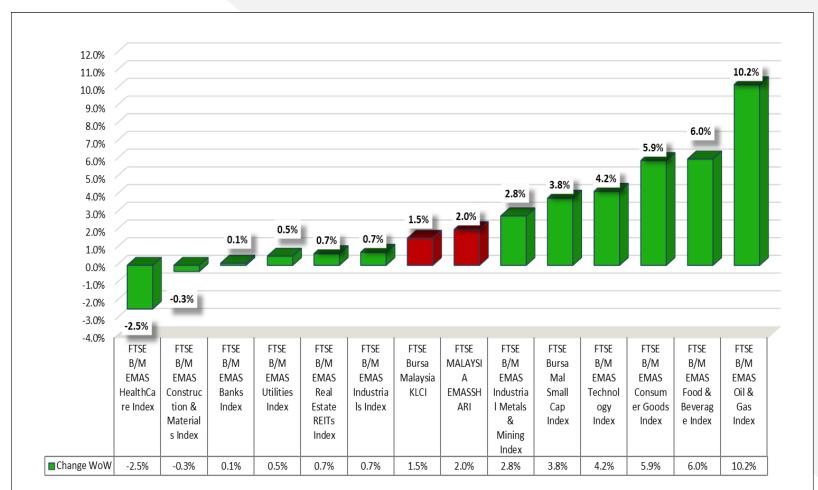


Exhibit 2 : Sector Performances (Week-on-Week) @ 07.10.21

(Source: Bloomberg)

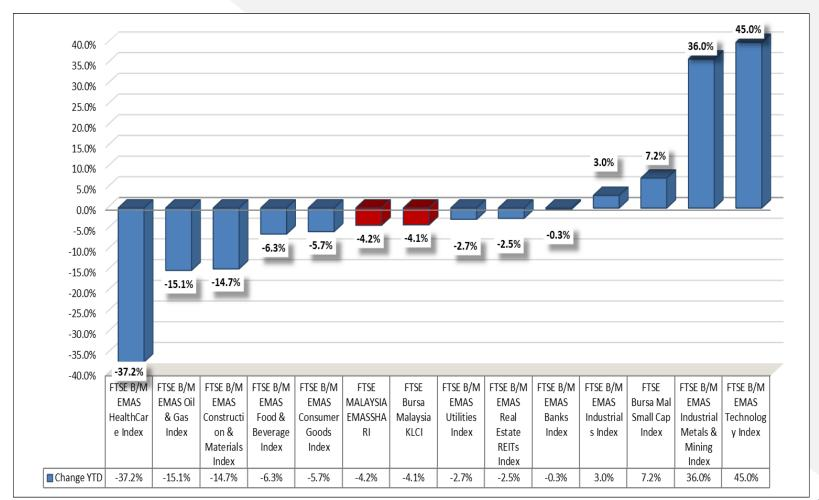


Exhibit 3 : Sector Performances (Year-to-Date) @ 07.10.21

(Source: Bloomberg)

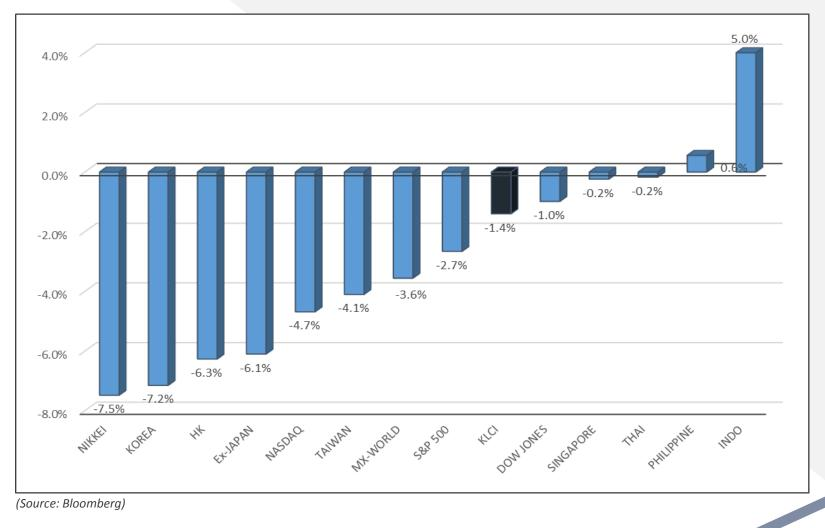


Exhibit 4 : Performance of Indices (Year-to-Date) @ 07.10.21

Disclaimer

This document is prepared for general circulation and for information purposes only and under no circumstances should it be considered or intended as an offer to sell or a solicitation of an offer to buy the securities referred to herein. Investors should note that values of such securities, if any, may fluctuate and that each security's price or value may rise or fall. Opinions or recommendations contained herein are in form of technical ratings and fundamental ratings. Fundamental ratings include various financial data from the income statement, balance sheet, and cash flow statement items such as sales, profit, all important ratios, cash flows, working capital, cash conversion cycle and etc. over the past quarters and years. Technical ratings may differ from fundamental ratings as technical valuations apply different methodologies and are purely based on price and volume-related information extracted from the relevant jurisdiction's stock exchange in the equity analysis. Accordingly, investors' returns may be less than the original sum invested. Past performance is not indicative of future performance. This document is not intended to provide personal investment advice and does not take into account the specific investment objectives, the financial situation and the particular needs of persons who may receive or read this document. Investors should therefore seek financial, legal and other advice regarding the appropriateness of investing in any securities or the investment strategies discussed or recommended in this document. The information contained herein has been obtained from sources believed to be reliable but such sources have not been independently verified by Apex Investment Services Berhad ("AISB") and consequently no representation is made as to the accuracy or completeness of this document by AISB and it should not be relied upon as such. Accordingly, AISB and its officers, directors, associates, connected parties and/or employees (collectively, "Representatives") shall not be liable for any direct, indirect or consequential losses or damages that may arise from the use or reliance of this document. Any information, opinions or recommendations contained herein are subject to change at any time, without prior notice. This document may contain forward-looking statements which are often but not always identified by the use of words such as "anticipate", "believe", "estimate", "intend", "plan", " expect", "forecast", "predict" and "project" and statements that an event or result "may", "will", "can", "should", "could " or "might" occur or be achieved and other similar expressions. Such forward-looking statements are based on assumptions made and information currently available to us and are subject to certain risks and uncertainties that could cause the actual results to differ materially from those expressed in any forward-looking statements. Readers are cautioned not to place undue relevance on these forwardlooking statements. AISB expressly disclaims any obligation to update or revise any such forward-looking statements to reflect new information, events or circumstances after the date of this publication or to reflect the occurrence of unanticipated events. AISB and its officers, directors and employees, including persons involved in the preparation or issuance of this document, may, to the extent permitted by law, from time to time participate or invest in financing transactions with the issuer(s) of the securities mentioned in this document, perform services for or solicit business from such issuers, and/or have a position or holding, or other material interest or effect transactions, in such securities or options thereon, or other investments related thereto. In addition, it may make markets in the securities mentioned in the material presented in this document. One or more directors, officers and/or employees of AISB may be a director of the issuers of the securities mentioned in this document to the extent permitted by law. This document is prepared for the use of AISB clients, consultants or Representatives and may not be reproduced, altered in any way, transmitted to, copied or distributed to any other party in whole or in part in any form or manner without the prior express written consent of AISB, AISB and its Representatives accepts no liability whatsoever for the actions of third parties in this respect. This document is not directed to or intended for distribution to or use by any person or entity who is a citizen or resident of or located in any locality, state, country or other jurisdiction where such distribution, publication, availability or use would be contrary to law or regulation. This document is for distribution only under such circumstances as may be permitted by applicable law. The securities described herein may not be eligible for sale in all jurisdictions or to certain categories of investors. Without prejudice to the foregoing, the reader is to note that additional disclaimers, warnings or qualifications may apply based on geographical location of the person or entity receiving this document.

This document has not been reviewed by the Securities Commission Malaysia ("SC"), Federation of Investment Managers Malaysia ("FIMM") and Employees Provident Fund ("EPF"). The SC, FIMM and EPF are not liable for this document and are not in any way associated with this document. The SC, FIMM and EPF are not responsible for the contents herein and do not make any representation on the accuracy or completeness of this document, either in whole or in part.